


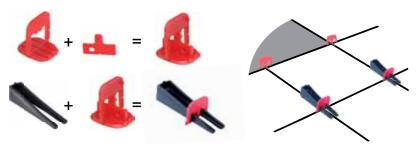
ALPHA



Leveling System Designed for Edges and Corners

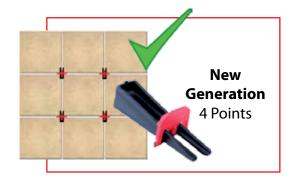


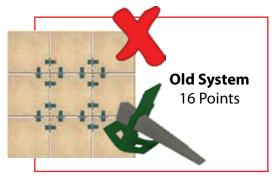
- ✓ Add Angle Tabs for Corner Installs
- ✓ Saves Time & Money (Up to 75%)
- Available in 3 Sizes: 1/16" (1.5mm), 1/8" (3mm) & 3/16" (5mm)
- ✓ Dual Function No Spacers Required
- **✓** Compatible With Other Competitor's Clips



* Optional Plier Available for Calibrated installations

PART NO.	SIZE	TYPE	COLOR	QTY
EZWEDGELV		Wedge		130
EZWCT15WH	1/16" (1.5mm)	Joint Clip & Angle Tab	White	200ea
EZWCT30RD	1/8" (3.0mm)	Joint Clip & Angle Tab	Red	200ea
EZWCT50BK	13/64" (5.0mm)	Joint Clip & Angle Tab	Black	200ea
EZPLIER		Plier		1






EZ WEDGE SYSTEM



Universal Wedge
Can be used by hand or with pliers.
It is designed to be recovered,
so it can be saved and reused
over and over.



Leveling base with incorporated spacer.



The Angle Tab gets inserted onto the base for placement on the corner of the tile.





HOW TO USE


1- Select and prepare the clips



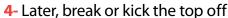
2- Slip them under tile corners



3- Push the wedge all the way in











EZPLIER*



Universal Plier for Wedge Leveling Systems

- ✓ Completely Adjustable for Precision Leveling Regardless of Tile Thickness
- ✓ Speeds Up Installations Saving Time and Money
- ✓ Comfortable, Ergonomic Design Allows For Extended Projects
- ✓ Accommodates Most Third-Party Tile Leveling Wedge Systems
- ✓ Made of 100% Galvanized Steel Structure for Heavy-Duty Use